

Boy	ys - Girl	s	
100	D M Dash		
	Team	Name	Time
1.	NS	Lavase	15:56
2.	TT	Chambers	15:46
3.	M	Long	13 81
4.	JT		15:89
5.	NS	Frantz	14:25 E)
6.	M	Huli	14:56
	Team	Name	Time
1.	NS	Brundage	19:66
2.	JT	Zacharias	16:35
3.	M	Deiter	15:03
4.	71	Fisky	15:69
5.	<u>M</u>	Melocheck	14:60
6.	N2	Ossmann	15 97
	Team	Name	Time
1.	5.4	zamudail	17:16
2.	21	<i>K</i> ² te	16:72
3.	54	Fabian	16:31
4.			
5.	Μ	Miller	15:32
6.			



1. NS Kempsey 18:34 2. 3. SV Garcia 16:28

N. JT Fischi 16:35

Girls) Boys 1600 M Run Name Team Time 1. M Cool (1st) 7:09.24 2. 3. 4. 5. 6. Team Time Name 1. 2. 3. 4. 5. 6. Name Team Time 1. 2. 3. _____ 4. 5. 6.


Boys	-	Girls
400 M	Re	elay

Team	NS	Time: 1,02	
5.	McGlade		
6.	Ossman		
8.	Greblick		
	· · · ·		
5.			
-			
8.			
Team		Time:	
5.			
6.			
7.			
8.			

Boys - Girls 400 M Dash

Just Heat	Team	Name	Time
1.	57	Fischi	1:25.31
2. 3.	M	Deider	1 1: 11:85 I
1	NS	McGlade	1:19.66 3
4.	54	Fakan	1 41.91
5.			
6 .	211	Ossman	1:27.07
2nd He.	Team	Name	Time
1.			
2.	<u>M</u>	(ook	1:21.5
3.	NS	Vrbanowicz	1:15,47
4.	SV	Zamudiat	1:30.84
5.	JT	Bierman	1:41,06
6.	NS	Kempsey	1:36.75
	Team	Name	Time
1.			
2.			
3.			
4.			
5.			
6.			

Boys - Girls 800 M Run



Girls Boys 200 M Dash

J' Team	Name	Time
1. Ja	Chambers	0:33.06
2. <u>sv</u>	Fahiao	0:37,79
3. _M	1000	0:31.03
4. NS	Greblick	0:31.46
5. _M	Cook	0:35.41
6. _{NS}	Frantz	0:30.97

2nd He	Team
1 .	TT
2.	SV
3.	M
4.	NS
5.	M
6.	NS

Zacharias	0:35.03
Guzman - Garcia	0:36.35
Melochaek	0:32 31
Ossman	0:36.19
Hv11	0:30.81
Lavas	0:32.44

Time

Name

Name

Time Team Henk 3.0 1. 0:43.65 JI Bierman 2. Zamudio SV 0:36.78 3. 4. Brundage 0:43.22 NS 5. 6. 0.40.16 Kempsey NS

Boys - Girls	
1600 M Relay	
Team <u>NS</u>	Time: <u>Siles</u>
1. Mc Glade	
2. Francia	
3. Urbanowicz	
4. Greblick	
Team IT	Time: <u>5:26.44</u>
1. Patter	
2	
3. Chambers	
4. Fishi	
Team	Time:
1	
2	

 3._____

 4._____

NORTH SCHUYLKILL TRACK & FIELD

14 - Quarter

Date 1/6 200 1

Place

tei

2nd

Meet: JR HIGH @ NS Event: GIRLS LOUG JUMP School 2nd 3rd Best 1st Name "9'1" TT 10'5" 19114 Arubrey Holland "10"2" '9'8'lz" 10:5) NS Mackenzie Lavas " 11'9 1/2" "11'6 "14" 13'1' "TI3"I M Maggie Horfman Long "9'1'12" "9'434 Goi M Avery Miller. "8"1 1/2" 8"7" Х AND RUFF 11 "10'Z" "11" M Sorena Hull "9'5" "8'8"4" (9'10" JT× Hannah Zacharias "10'9') "10'9 1/2" 300 Lindsay Patton Х Х JT 'q"q'li))"q'4" "q'q" Camille Chambers

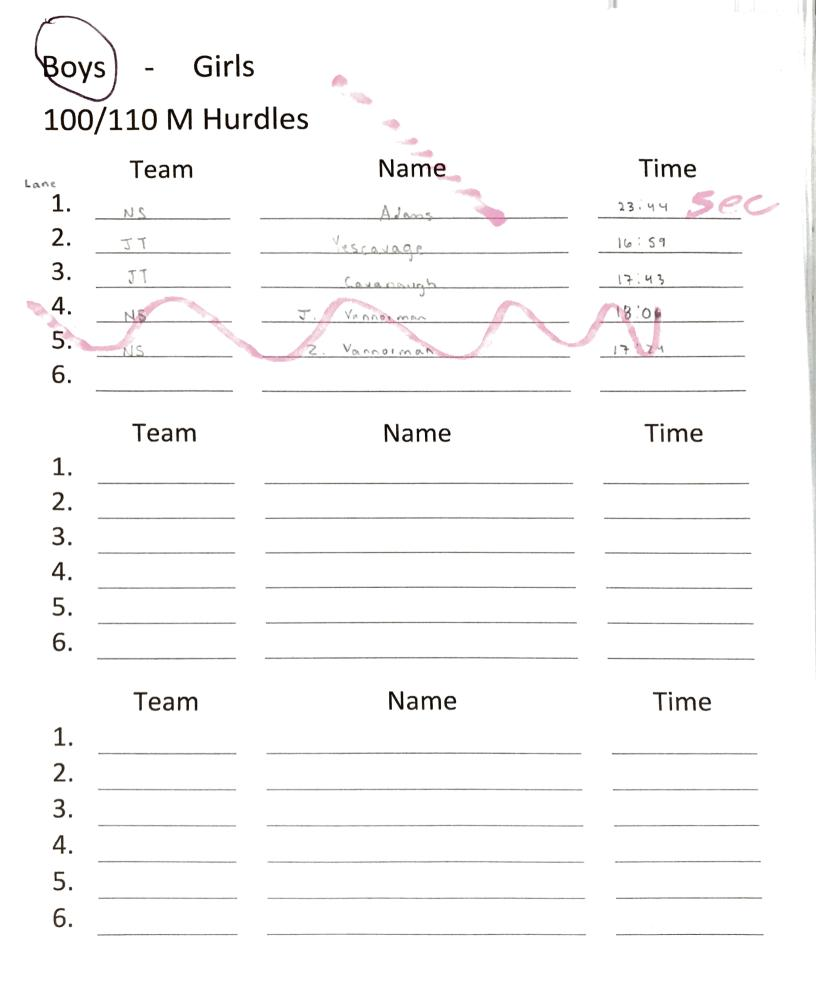
GIRLS **HIGH JUMP**


Date <u>4/6 /2001</u>

NORTH SCHUYLKILL TRACK & FIELD Meet: JR HIGH @ NS

	Height Attempts Name	13	6	1-	3	8	14	3	11	»"		1		4	13	~	4		+ "	c	1'6	**	Γ						Γ			De	
School	Name	1	2	3	1	2	3	1	2	3	1	2	3	1	2	3	1	2	3	1	2	3	1	2	3	1	2	3	+-	12		Resu	ilts
	Mackenzie Lavas	Y	V																					_	Ĵ	-	2	3	\vdash	12	3	Height	Place
	MACKENZIC GAVAS	ĥ	Å	Х																													
		-																															
																						-									-+		
																						-			-			-					
																									-+						_		
												-			\neg													-					
									-	-		-	-+			+			+			-	-					-		_			
							+							-+	+							-+						_ -					
						-+										+							_	_									
						+																											
							+					-	_ _		_																		
									_				_ _					_															
														_																			
				_		_			_	_ _				_															T				
		_						_																				- -		+			
																										1			+		+-		
																							1	+		+		- -	+-		+-		
																						+-	+	+	-	+	+		+				
																		+			+	-		+		+	-	+-	+				
													1			-		-			+		+				-			+			
													\vdash		+		-	-						-				+-					
			1			-	1			-			-										-	-			-			1		1-	
					-	+			-		-												-										
		1																															

NO	Date 4	6.2021				
Meet:	NS JT Shen Miners NATIVITY	Event:	Girls	Shat	PUT	
Scho	ol Name	1st	2nd	3rd	Best	Place
5	- Kylee Fischi	11'9"	12'11"	13		
SV	Jourden Guzman	17'31/2		1		
JI	Hayler Fischi	17'0				
SV	aaliyah Fabran	19'11/2	" 19'4"	19'11"		Brd
M	Avery Miller			24'		<i> st</i>
JT	Aubrey Holland	2110	22' 1/2			2nd
	ų -					
	- citra					
	,					





	Team	Name	Time
1.	NS	2. Vannerman	12:47 (3)
2.	M	Dube	13:09
3.	11	Lovk	13-41
4.	<u>M</u>	Masser	13:16
5.	NS	Medina	14:75
6.			

e 1 \$

Y	NS	Bdans	19:15
2	NS	Brayford	14:66
3	54	Appenzeller	18:19
Ч	Μ	Collahan	13:09
S	<u>J</u> T	Decker	20:92

Boys - Girls 1600 M Run

Nº N

5.

6.

Team Name Time 1 12. 6:16.28 Hassler (2st) 57 23. M Curron (2nd) 6:27.07 34 77 Wirth (3rd) 6:32.68 v 5. Mitchell (4+h) M 7:21.10 6. Team Time Name 1. 2. 3. 4. 5. 6. Team Name Time 1. 2. 3. 4.

Boys - Girls

400 M Relay

Team	NS	Time: <u>Dission</u>
5.	J. Vannorman	
	2. Vannesman	
7.	Meyer	
8.	Jelo/ker	
		Time:
5.		
6.		
7.		
8.		
Team		Time:
5.		
6.		
7.		
8.		

Boys - Girls

400 M Dash

yst Heat Team	Name	Time
1. <u>NS</u> 2. <u>JI</u> 3. <u>NS</u> 4. <u>SV</u> 5. <u>M</u> 6. <u>NS</u>	Meyers lescatage Zendrosky Boccur Lapsint Brayford	1.14.97 1:23.63 1:23.63
2nd Heat Team 1. NS	Name Puglia Coolbaugh Medina O'Neill Adams Martinez	1:17.88 1:19.72 1:19.22 1:21.00
Team 1. 2. 3. 4. 5. 6.	Name	Time

)

)

Boys - Girls

800 M Run

	Team	Name	Time
4.	M	Luccas	3:03.0 (55)
2. 3.	TT	Chicarelli	2:46,1 (15+)
3.	NS	Zendroaky	3:09,38 (7 **)
4.	77	Hassier	2:51.0 (2")
4. 5. 6.	NS	Puglia	3:29.0 (8**)
6.	11	Snyder	2:52.0 (31)
	Team	Name	Time
1. 2. 3. 4. 5.			
1. 2. 3. 4. 5.	Team	Name	Time

Boys - Girls

200 M Dash

6.

	Team	Name	Time
1.	SV	Bacter	0:38.25
2.	JT	Yesconage	0:27,66
3.	M	Masser	
4.	JI	Cavanaugh	0:26.16
5.	M	Colaban	0:28.81
6.	<u>N 2</u>	Medina	0:34.82
	Team	Name	Time
1.	57	Louk	0:27,68
2.	JT	Decker	0:46.12
3.	M	Lapoint	0:25.92
4.	NS	Brayford	0:33.12
5.	51	Appenzeller	0:41.47
6.	N 2	Adams	0:38.74
	Team	Name	Time
1.			
2.			
3.			
4.			
5.			

Boys - Girls 1600 M Relay	
Team <u>NS</u>	Time: <u>6:09.12</u>
1. J. Kannerman	
2. Z. Vanerman	
3. Brayford	
4. Puglia	
Team <u>JT</u>	Time: <u>4:25.94</u>
1. Hassler	
2. Chicarelli	
3. Cananangu	
4. Lauk	
Team	Time:
1	
2	
3	
4.	

2= halt y-

NORT	H SCHUYLKILL TRACK & FIELD	and the second second			Date _	6 200
Meet:	SR HIGH @ NS	Event: <u>B</u>	oys La	ue Ju	MR	
School	Name	1st	2nd	3rd	Best	Place
TT	Ehren Hassler	\times	"13'0"	(13'3')		
M	Ryan Colahan	11'4'/4``(12'2'	/12.57		
NS	TANGU WENG	^M [11] O	" (11)" ("14' 2 1/2"		
	JOSH LOUK	and the second se	and the second se		"14'5 1/2"	310
M	Matthew Dube	(14'6'lz		114'4 319		2nd
2.		4	IV	Bruness		a ct
	BRADY WELKER		16'10		HU10"	Ist
JT	Brett Coolbaugh	<u> </u>	(11) 34	· · · · · ·		
	lumn					
`						
		<u>×.</u>				
	•					
		1				

Meet: J	SCHUYLKILL TRACK & F	TELD			Date <u> </u>	6/20								
School		Event: <u></u>	Date 4/6 200 Event: BOTS TRIPLE JUMP											
		1st	2nd	3rd	Best	Place								
	aden Meyer	"Z7'8"/H	"28" 12"	("29'10')	"29'10`	15+								
						1								
			آهر.											
	•.													

	RTH SCHUYLKILL 1				ELD)						HIG	ß GH	o JL	1 S IM	Р																1 1	
Meet	JR HIGH	e	N	S					0		-																	L	Jat	e	4	6/20	91
		Heigh		1'a	"	4'	ч"	4	1'6	1		¥ '8	٩ "	7	10	"		5	I	4	12	1			-	/			T	2			£
School	Name	Attempt	5 1	2	3	1	2 3	1	2	3	1	2	3	1	2	3	1	2	3	1	2	3	1	2	3	1	2	2	-	2	_	Res	
NS			2			AL.				-										(_	-	Ť	-	2	3	<u> </u>	2	3	Height	Place
NS	Brady Welker Jaden Meyer Mathew Dube		Y		-P	$\langle \chi \rangle$	X	-		-										0												01121	13
NO	Mallha)			X	XL																											4'3'	1
M	Mothew Dube	-	0		5	KX	χ													X											_		
					>	\langle										-				4					-							4'2"	Zna
					-			-						-+					_														
								-					_						_														
	46													_																			
																													-		+		
																						-	1					+	-+				
														\top	+				+		+	+	-	+		+							
															+	+			_			- -	-	_									
													_																				
															_																		
																															- -		
																			1				+			+		+					
															-	+		+-	+		-	+-	+-	+-		+					_ _		
					1			-+				+			+-	+	+					+-	-	_		_	_						
					+	-				+				_				-		_	-												
				_																					-	1	+			-+-	+-		
																					1	1-		+-	-	+			_	_			
										1			1	1	-	1			-		-		-	+									
															-																		
															-		-	-															
										_																		T			\top		
																					-	-	\vdash	-	-	+	-	+					
												1		-		-	-	-						-									

NOR	TH SCHUYLKILL TRACK & FIELD				Date <u>-1 - 6</u>	- 2021
Meet: _/	15 JT Shen Miners Nativit	YEvent:	3045	SHO	F PUT	
School	Name	1st	2nd _	3rd	Best	Place
Miners	Owen Mitchel	RU	212	219	219	6
NS	David Matinum	189	18th	17Ain	189	7
MILLIS	· Connor Rennique	F	Brinz	160	164	
T	Liam De Deren	164116	18	185112	185'r	8
US .	Andrew Decal	158	163	165	165	10
KNIS-	Lorgen Rizgill	a company and the	23115	23	23734	3
WN,	Ethin Appenzillar	35112	155310	19/12	15314	12
TI	James Operl	164	169	183	183	9
15	Kaden Drusmit	21	22	92111/12	2211/4	-5-
livers	Partin Lapainte	267	F	262	20	1
21	John Bafor	222	0354	230	234	47
F.F.	Savia Stroht	2423	316	254	25	3
15 5	Braycontact	20	2012	225	202	1
	`					
						t

School	Name	1st	2nd	3rd	Best	Place
St ONC		43	47512	51"	51"	5
- Dica	V	USI	458	49	49	6
ST Brui	1		3011	-311	3 Uhr	8
3 ADD	n2cilar.	321	267	261012	3210	9
AS OPU	shall	645		557	lobid	2
rt Shrow		619			419	3
5 Back		kq9'	2 52%	504	525	4
M. RIDGE	<i>i</i> Ŀ	353	401	4482	445K	7
Start		1	394112	7612	76%	H-
						r r
						<i>k</i>